







THANK YOU FOR JOINING US IN STANDING WITH THE VULNERABLE IN 2013. BECAUSE OF YOU, THOUSANDS OF LIVES ACROSS THE WORLD AND HERE IN THE UNITED STATES WERE PERMANENTLY CHANGED FOR THE BETTER.

Because of you, through the worldwide church we served more than 4 million people by inspiring over 100,000 volunteers to follow the call of Christ to serve the poor and suffering among them.

I am humbled by your commitment to change the world through God's unquenchable grace and go deeper with your fellow brothers and sisters in Africa, Asia, Europe, and across the United States.

In the world's most broken places, we see the local church rising up to feed the hungry, heal the sick, and proclaim the Gospel. Fathers who were taught how to farm are now able to feed their families. Mothers who joined a savings group are now able to send their kids to school. Children are living past the age of five because of the volunteers in their communities. Because of you, all of this is happening through the local church.

In 2014, World Relief will step into our 70th year in service to the most vulnerable. I am grateful for God's faithfulness and I look forward to celebrating our rich heritage as we look forward to the future.


Thank you for your role in changing the world. It is an honor and a privilege to serve with you.

STEPHAN J BAUMAN

STEPHAN J BAUMAN
President and Chief Executive Officer

CONTENTS

HEALTH AND CHILD DEVELOPMENT	10
ECONOMIC DEVELOPMENT	12
REFUGEE AND IMMIGRATION SERVICES	14
PEACE BUILDING	16
DISASTER RESPONSE	18
GLOBAL REACH AND IMPACT MAP	22
WORLD RELIEF LEADERSHIP	26
FINANCIAL SUMMARY	27
FINANCIAL POSITION	28
ACTIVITIES AND CHANGES IN NET ASSETS	30





"For I was hungry...



Ineeded clothes...



...and you gave me something to eat,



I was thirsty...

...and you gave me something to drink,



...and you invited me in,




I was a stranger...



I was sick...







...and you clothed me,



...and you looked after me,



I was in prison...



...whatever you did for one of the least of these brothers and sisters of mine, you did for me."



MATTHEW 25:35-40



HEALTH AND CHILD DEVELOPMENT

This year, **88,030 volunteers** delivered vital health education to their communities, giving **2,831,666 people** a chance for a healthier future.

EDUCATED 2,831,666 PEOPLE on health ENGAGED 464,574 CHILDREN

in programs emphasizing practical life skills and biblical values IMPACTED 1,287,210 WOMEN

with mothering skills and training

TRAINED 2,998 COMMUNITY MEMBERS

to prevent human trafficking

World Relief equips the church to help communities adopt practical methodologies—in nutrition, hygiene, sanitation, child development and disease management—methodologies that decrease child mortality and increase positive health outcomes.

Sharing the gift of knowledge

Khun is a young boy full of compassion, and his love for others illuminates his love for God throughout his community. He grew up in Kampong Thom province, where his parents both work as farmers. Khun participates in World Relief's Hope for Cambodia's Children program.

Khun now not only applies what he has learned to his own life, he has a desire to share what he has learned with others. He cares for the sick, educates other children and is a leader among his peers. Khun reaches out to people living with HIV/AIDS and shares prevention messages with other youth. His desire is to use what he has learned to bring change to his community.

Hope for Cambodia's Children is a unique program that targets children and youth through bi-weekly neighborhood children's meetings—which more than 38,000 children between the ages of 5 and 12 attend—to improve both the physical and spiritual health of Cambodian youth. The program sends groups of young adults out in teams to offer health and hygiene lessons as well as teach about the love of God through songs, Bible verses, skits, and puppet shows. The program's basic disease prevention and hygiene instruction have also been successful in contributing to the general health of many children.



ECONOMIC DEVELOPMENT

This year, **3,704 savings groups** helped open doors of economic opportunity for **81,129 members**, allowing them to save over **\$1,400,000**.

PROVIDED
216,406 CLIENTS
with financial training

EQUIPPED 81,129 CLIENTSto invest through

Savings for Life

ASSISTED 9,597 FAMILIESwith agricultural training


Working through the church, World Relief's financial and agriculture programs give individuals, families and entire communities a chance to overcome dependency and achieve their own success, an opportunity too often denied to the world's poorest.

Sharing the gift of knowledge

For the millions who have been internally displaced by warfare in the Congo, making enough money to survive can be a life-threatening endeavor. Women must often venture outside the security of the refugee camp to gather wood, which they sell for a small profit. But venturing out makes women like Charlene vulnerable to vicious attacks.

During an attack in 2007, Charlene lost her husband, and a year later when her village was invaded again, she was raped while searching for water. The ensuing conflict cut off her access to medical care, and she soon discovered she was pregnant. Hopeless, alone and afraid, she felt she could not go through with the pregnancy or even continue living. But God had a plan. Two weeks after the birth, Charlene met and prayed with World Relief staff, and they provided a safe way to generate income to care for her nine children. She also resolved to share what she learned with other women in her village.

Now, Charlene brings together women from her village to earn income by making baskets, soaps and other goods. She shares her story and her strength to help shoulder the burdens of her neighbors.



REFUGEE AND IMMIGRATION SERVICES

This year, **4,216 volunteers** helped **55,018 refugees, immigrants** and survivors of human trafficking rebuild a hopeful future.

ASSISTED 15,000 IMMIGRANTS on path to citizenship

EDUCATED 13,052
CHURCH AND
COMMUNITY
MEMBERS on trafficking

4,216 VOLUNTEERS

served refugees, immigrants and/or trafficking survivors

20,983 BENEFICIARIES

World Relief and the US
Church live out Christ's call
to welcome the stranger by
helping refugees, immigrants
and survivors of human
trafficking. Volunteers lend
practical and emotional
support to vulnerable families
as they find their way in
an unfamiliar culture—from
learning English or navigating
the supermarket, to finding
employment or accessing an
array of professional services.

Empowering refugee families in Washington

Sameer Qadoora has been a refugee since birth. As a child, he and his family fled violent conflict in present-day Israel and became citizens of Iraq. It was in Baghdad that he eventually met his wife, Hanan. In 2006, Sameer and Hanan were forced to flee when militants pursued Sameer for unknown reasons.

After being separated for months while seeking refuge in Jordan, the family was reunited in a refugee camp just inside the Iraq-Syria border. They spent six years in this dangerous, ill-equipped cluster of tents located in the middle of a harsh desert. Their life in the camp was one marked by continuous waiting.

In August 2012, the waiting was over. The Qadooras packed up what little they had and boarded a UN charter bus that would take them to the airport and then the United States. Now, the boys are in school. Hanan meets weekly with a volunteer, Anna, who helps her practice English. Sameer works part time at a local printing shop and is currently working with the World Relief employment team to find a full-time job. When asked what they think of their new home, Hanan said, "When I came here, it changed my life. I'm so happy here, so happy to see your faces."



PEACE BUILDING

This year, in Sudan and the Democratic Republic of Congo (DRC), 21 Village Peace Committees trained 563 local church leaders and village elders to help peacefully resolve conflicts in their communities.

21 PEACE COMMITTEES

newly established this year

748 CHURCH PARTNERS

(indigenous and/or local) involved in Peace Building

563 ACTIVE PEACE AGENTS


World Relief trains groups of dedicated community leaders—including pastors, women and children—to help resolve local disputes peacefully: a strategy that is dramatically reducing violence and making villages less vulnerable to regional or national conflicts.

Partnering for peace

As World Relief empowers the local church to serve the most vulnerable, we come face to face every day with the reality that the people we serve are extremely vulnerable to violence. Many of the countries in which we operate are war-torn and lack a just rule of law. Around the world, nearly 30 million children, women and men are held as forced labor slaves. One in five women will be a victim of rape or attempted rape—and sexual violence makes everyday activities like going to school, gathering water, using a communal restroom or taking public transport dangerous.

We see firsthand that those without protection often lack access to the opportunities, services and materials required to meet their most basic needs. In fact, four billion people—most of the world's poorest people—live in places where their justice systems do not or cannot protect them from these crippling forms of violence. To advocate for the impoverished, we must also be advocates of peace and protection.

As part of our mission to stand for the vulnerable, we are training Village Peace Committees to address the violence directly contributing to poverty around the world.



DISASTER RESPONSE

This year, World Relief served **694,095 people** in the midst of disasters and trained **508 church and community members** to reduce damages and loss of life.

69,952 NEW BENEFICIARIES

of sudden onset disaster response

626,303 NEW BENEFICIARIES

virtually all from Sudan program

508 PEOPLE trained in disaster response

Working with local churches and partners, World Relief responds to disasters throughout the world, meeting urgent needs including rescue, relief and trauma support. In areas prone to disasters, World Relief also trains communities to protect themselves from persistent floods, droughts and fires by mapping out risks and developing systems and infrastructures to prevent the worst effects.

Meeting needs where the needs are greatest

Super Typhoon Haiyan hit the Philippines with some of the strongest winds ever measured. More than 6,000 people were killed, 12 million families were affected, 950,000 people were displaced and 250,000 houses were destroyed. In the aftermath, people suffered from lack of water, food, sanitation, shelter, and household items and supplies. Many suffered trauma and injuries.

World Relief worked with long-term partner Philippine Relief and Development Services, Inc. (PHILRADS) to mobilize and deploy rapid assessment teams, support local churches and collaborate with government organizations, faith-based organizations and churches to coordinate the disaster response. The initial response focused on unreached areas beyond the damaged roads and bridges, and provided:

- 7,000 households with emergency food/relief packages
- Temporary shelters
- Materials to help rebuild 50 destroyed church buildings (lumber, plywood, nails, G.I. sheets and cement)
- Support for on-the-ground coordination efforts and ongoing logistics for a disaster operation center

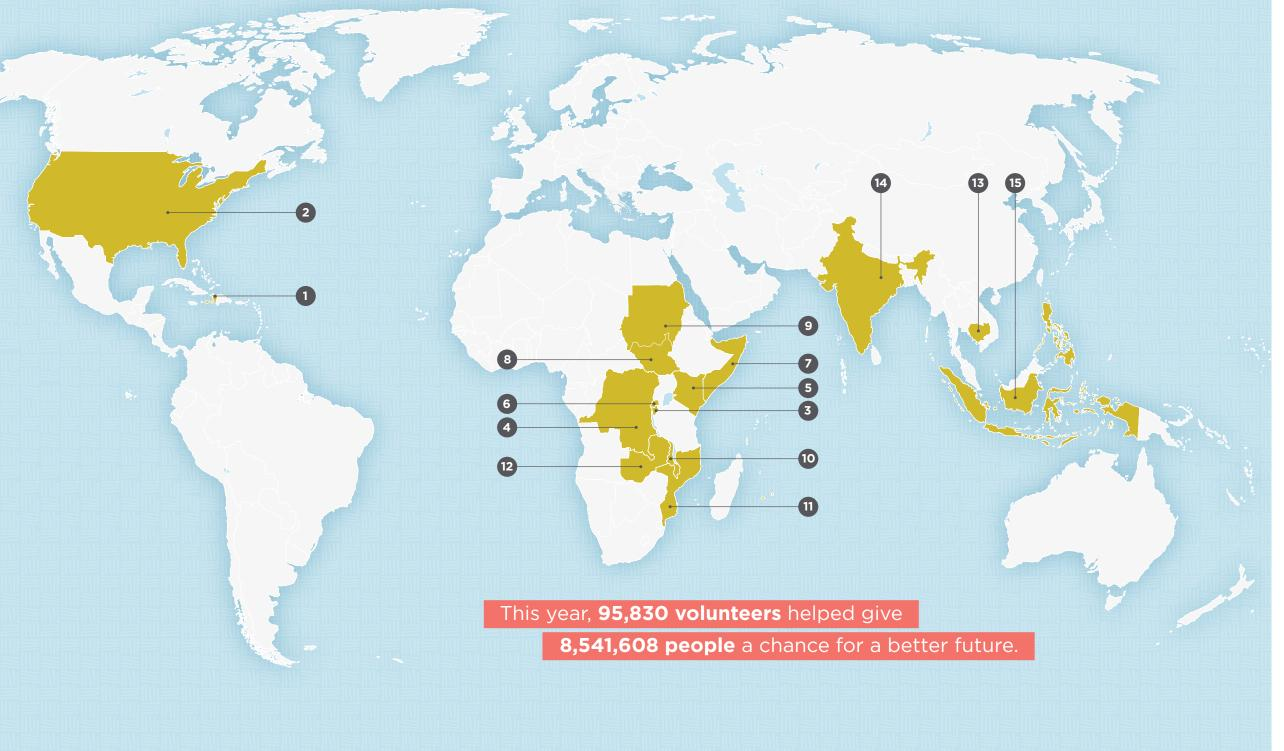




GLOBAL REACH

	PEOPLE DIRECTLY SERVED	PEOPLE INDIRECTLY SERVED	CHURCH	VOLUNTEERS	STAFF
AMERICAS					
1 HAITI	4,686	9,740	61	85	45
2 US	20,983	62,949	92	4,216	
EAST AFRICA					
3 BURUNDI	167,872	571,780	347	4,891	194
4 DR CONGO	98,370	478,550	1,313	590	117
5 KENYA	8,301	33,072	487	221	30
6 RWANDA	381,429	1,228,264	690	7,539	297
NORTH AFRICA					
7 SOMALIA (DISASTER RESPONSE)	27,192	108,768	0	0	0
8 SOUTH SUDAN	3,879	25,861	33	28	13
9 SUDAN	638,333	2,931,854	10	548	38
SOUTHERN AFF	RICA				
10 MALAWI	135,016	123,183	1,828	15,051	38
11 MOZAMBIQUE	321,372	586,074	372	53,834	168
12 ZAMBIA	1,259	6,295	0	0	6
ASIA					
13 CAMBODIA	254,710	288,567	1,319	8,703	7
14 INDIA	3,113	17,280	95	0	4
15 INDONESIA	1,393	1,464	59	124	18
TOTAL FY2013	2,067,908	6,473,700	6,706	95,830	975
BENEFICIARIES AND INDIRECT BENEFICIARIES	8,541	,608			

NOTE: Due to the complex circumstances in which World Relief operates, counting beneficiaries and volunteers is an incredibly difficult task. Though we employ best practices and meet professional standards, all numbers included in the annual report are to be taken as an approximation.





WORLD RELIEF LEADERSHIP

WORLD RELIEF LEADERSHIP

Stephan Bauman PRESIDENT AND CEO

Barry Howard

cfo/svp finance, human

resources and administration

Kevin Sanderson

SVP INTERNATIONAL PROGRAMS
AND CIO

Dan Kosten
svp us programs

Connie Fairchild

VP OF STRATEGIC PARTNERSHIP

John Gichinga

DIRECTOR OF SPIRITUAL FORMATION

Gill Odendaal

VP OF INTEGRAL MISSION

Jenny Yang

VP OF ADVOCACY AND POLICY

WORLD RELIEF BOARD OF DIRECTORS

Mr. Steve Moore

Rev. Sanders "Sandy" Wilson VICE CHAIRMAN

Mrs. Kathryn Vaselkiv treasurer

Rev. Casely Essamuah secretary of the Board

Rev. Leith Anderson, National Association of Evangelicals

Katherine Barnhart

Rev. Paul Borthwick, Development Associates Intl.

Tim Breene

Dr. Judith Dean, Brandeis University

Dr. Timothy Ek

David Husby, Covenant World Relief

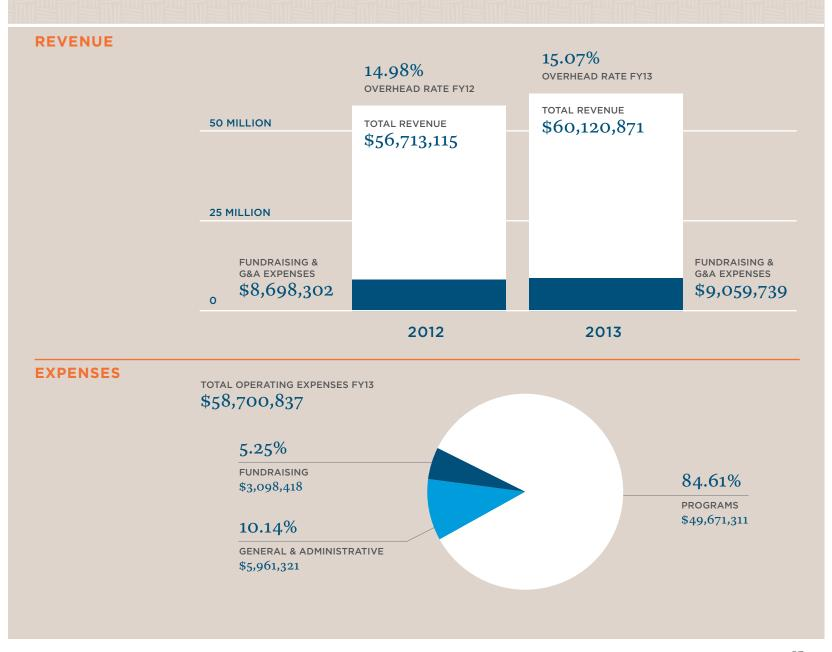
J. Stephen Simms, Simms Showers LLP

Dr. Roy Taylor, National Association of Evangelicals

Tim Traudt, Wells Fargo

Bill Westrate, Veolia Environmental Services

FINANCIAL SUMMARY



FINANCIAL POSITION

Statement of Financial Position for the Year Ending September 30, 2013

ASSETS

Total Assets	\$ 29,696,167	\$ 29,490,568
Assets of Discontinued Operations	\$ 1,235,671	\$ 2,275,828
Plant and Equipment—Net of Accumulated Depreciation	\$ 3,491,231	\$ 3,591,613
Minority Interest in Net Assets	\$ 5,292,170	\$ 4,419,699
Prepaid Expenses and Other Assets	\$ 555,298	\$ 541,065
Microenterprise and Agricultural Loans—Net	\$ 3,843,671	\$ 4,110,299
Other	\$ 297,510	\$ 487,850
Pledges	\$ 2,448,299	\$ 833,782
Grants	\$ 3,271,086	\$ 3,630,763
Receivables:		
Investments, at Market	\$ 239,128	\$ 167,485
Cash and Cash Equivalents	\$ 9,022,103	\$ 9,432,184
	2013	2012

LIABILITIES

Total Liabilities	\$ 8,786,266	\$ 9,990,406
Liabilities of Discontinued Operations	\$ 16,007	\$ 467,375
Other Liabilities	\$ 1,102,505	\$ 1,245,480
Microenterprise/Agricultural Development	\$ 2,413,285	\$ 2,616,416
General	\$ 2,004,001	\$ 2,157,522
Long-Term Debt:		
Deferred Revenue	\$ 281,602	\$ 482,721
Accounts Payable and Other Accrued Liabilities	\$ 2,968,866	\$ 3,020,892
	2013	2012

NET ASSETS

	2013	2012
Unrestricted:		
Common Stock (\$100 par value; 500 shares authorized;		
10 shares issued and outstanding)	\$ 1,000	\$ 1,000
Non-Controlling Interest	\$ 727,941	\$ 396,146
Net Assets	\$ 15,917,460	\$ 15,002,046
Total Unrestricted Net Assets	\$ 16,646,401	\$ 15,399,192
Temporarily Restricted Net Assets	\$ 4,263,500	\$ 4,100,970
Total Net Assets	\$ 20,909,901	\$ 19,500,162
Total Liabilities and Net Assets	\$ 29,696,167	\$ 29,490,568

ACTIVITIES AND CHANGES IN NET ASSETS

Statement of Activities and Changes in Net Assets for the Year Ending September 30, 2013

		UNRESTRICTED	TEMPORARILY RESTRICTED	2013 TOTAL	2012 TOTAL
SUPPORT AND	Private Contributions	\$ 5,189,949	\$ 11,524,865	\$ 16,714,814	\$ 14,821,254
REVENUE	Government and Other Public Grants	\$ 36,451,299	-	\$ 36,451,299	\$ 36,325,009
	MED Banking Revenue	\$ 1,726,993	_	\$ 1,726,993	\$ 1,751,255
	Other Revenue	\$ 5,227,765	-	\$ 5,227,765	\$ 3,815,597
	Net Assets Released from Restrictions	\$ 11,362,335	(\$ 11,362,335)	_	-
	Total Support and Revenue	\$ 59,958,341	\$ 162,530	\$ 60,120,871	\$ 56,713,115
		UNRESTRICTED	TEMPORARILY RESTRICTED	2013 TOTAL	2012 TOTAL
EXPENSES	Program Ministries:				
	USA Programs	\$ 31,305,864	-	\$ 31,305,864	\$ 28,324,988
	Overseas Programs	\$ 13,274,525	-	\$ 13,274,525	\$ 14,763,265
	Disaster Response	\$ 5,060,709	_	\$ 5,060,709	\$ 6,583,057
	Total Program Ministries	\$ 49,641,098	_	\$ 49,641,098	\$ 49,671,310
	Support Ministries:				
	General and Administrative	\$ 5,961,321	_	\$ 5,961,321	\$ 5,510,963
	Fundraising	\$ 3,098,418	-	\$ 3,098,418	\$ 2,987,490
	Total Support Ministries	\$ 9,059,739	-	\$ 9,059,739	\$ 8,498,453
	Total Expenses	\$ 58,700,837	_	\$ 58,700,837	\$ 58,169,763
	Excess of Revenue over Expenses	\$ 1,257,504	\$ 162,530	\$ 1,420,034	(\$ 1,456,648)

	End of Year	\$ 16,646,401	\$ 4,263,500	\$ 20,909,901	\$ 19,500,162
NET ASSETS	Beginning of Year	\$ 15,399,192	\$ 4,100,970	\$ 19,500,162	\$ 23,859,410
		UNRESTRICTED	TEMPORARILY RESTRICTED	2013 TOTAL	2012 TOTAL
	Change in Net Assets	\$ 1,247,20 9	\$ 162,530	\$ 1,409,739	(\$ 4,359,248)
CHANGES	Impairment Recovery of Discontinued Operations	\$ 1,208,477	_	\$ 1,208,477	_
OTHER CHANGES	Loss on Discontinued Operations	(\$ 1,218,772)	_	(\$ 1,218,772)	(\$ 2,902,600)
		UNRESTRICTED	TEMPORARILY RESTRICTED	2013 TOTAL	2012 TOTAL

Please note that this statement is abbreviated.

The complete audited financial statements with auditor's opinion and notes are available from our website, www.worldrelief.org, or by writing to:

World Relief Attn: Donor Services 7 E Baltimore St Baltimore, MD 21202



